

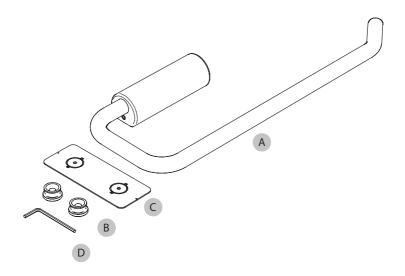
installation + maintenance



contents

3	Box Contents
4	Technical Data
5	Before You Install
6	How to Install
7	Cleaning
7	Maintenance
7	Refilling
8	Diagram
9	Warranty
10	Contact Details

box contents



- A Toilet Roll holder assembly
 B Wall mounting bushes
 C Fixing template
- D Allen key

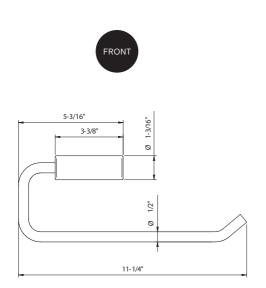
technical data

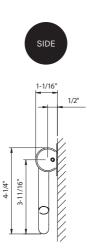
Finishes	CS (Brushed satin stainless steel) CP (Brushed copper finish) BK (Brushed black finish) BZ (Brushed bronze finish) BR (Brushed brass finish)
Weight	1lb 14oz
Stainless steel grade	304AISI Stainless steel
Capacity	2 rolls (Max size - 51/8/" dia x 4 5/16" width x 13/8" dia core)
Warranty	2 years from date of purchase

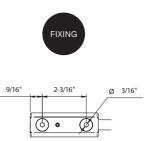
before you install

Location

The roll holder is to be fixed to a firm wall surface, with fixings appropriate to the wall substrate.







how to install





1

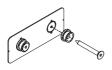
Mark the two fixing points at 2 3/16" centres on the wall at the desired height.





2

Slacken the two grub screws that retain the brass mounting bushes remove the brass bushes from the stainless steel pivot boss.



3

Fix the brass bushes to the wall firmly. It is critical that the bushes are fixed accurately.

4

Slide the toilet roll holder onto the brass bushes and re-tighten the grub screws to secure the holder.

cleaning

All grades of stainless steel will stain or discolour if due care and attention is not taken. The surface must be regularly cleaned to ensure a long service life of the dispenser.

Use a soft cloth or sponge with a mild solution of soapy water as part of the regular washroom janitorial routine. Do not use abrasive or cream cleaners as these will damage the surface finish.

If the dispenser is subjected to a highly chlorinated environment eg swimming pools or marine coastal locations, a further treatment, in addition to the regular cleaning as described above, is recommended by the application of a household cleaning product containing silicone.

If further information is required, contact The Splash Lab technical team for more detailed stainless steel care guidelines.

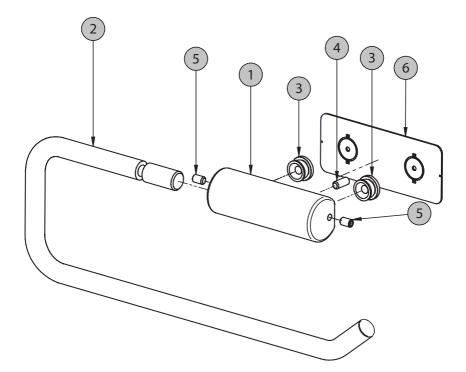
maintenance

The dispenser should be inspected periodically to check that no damage has occurred and that the screws securing the roll holder to the mounting points are tight.

refilling

Replacement toilet tissue rolls are to be slid onto the holder and allowed to rest against the stop at the end of the bar. The dispenser accepts standard size toilet rolls.

diagram



- 1Wall mount body2Dispenser arm3Mounting bush4Grub screw M5 x 125Grub screw M5 x 8
- 6 Fixing template

warranty

We believe the future is personal. With a global mindset, we challenge conventional restroom norms via product innovation to create considered washroom solutions for corporate and educational spaces. We use rich raw materials, cutting-edge automation and considered washroom design to powerfully and positively influence the lives of people. We are The Splash Lab.

Demonstrating our commitment to quality and our belief in the strength of our designs, we can offer the following warranties.

The Splash Lab will warrant that its products will be free of manufacturing and material defects during normal use and environmental conditions as detailed below:

Toilet Roll Holder 2 years

If a defect is found in normal use, The Splash Lab. will, at their discretion, repair, provide a replacement part or product, or make appropriate adjustments. Damage caused by accident, misuse, or abuse is not covered by this warranty. Improper care and cleaning will void the warranty.

Non-operation of the product due to environmental conditions beyond our control, installation error, incorrect maintenance, water quality, fair wear and tear, incorrect or inappropriate installation, misuse and abuse is not covered by the warranty.

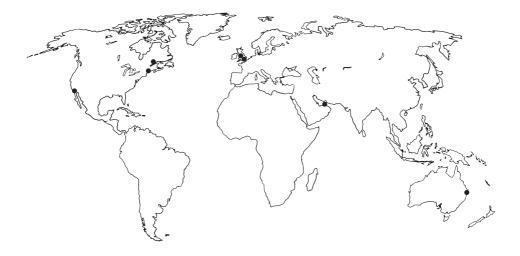
Proof of purchase (original sales receipt) must be provided to The Splash Lab with all warranty claims.

The above warranty is valid for goods supplied within North America.

For goods supplied outside of North America, The Splash Lab will honour the above stated warranty periods for the parts only.

THE SPLASH LAB DISCLAIM ANY LIABILITY FOR SPECIAL, INCIDENTAL OR CONSEQUENTIAL DAMAGES.

contact



General information

info@thesplashlab.com +1 310 410 5008

Technical support

technical@thesplashlab.com

For further contact information visit:

www.thesplashlab.com

TSL.46 • (US) • REV 2-20/11/19

