

# **Jumbo Toilet Roll Holder**

TSL.842

A wall-mounted lockable toilet roll holder made from AISI 304 type stainless steel in a brushed satin finish. Housing hinges open at flush lock for easy refilling.

Finish	Codes	LRV*
Black	TSL.842.BK	3
Brass	TSL.842.BR	40
Satin	TSL.842.CS	58
Bronze	TSL.842.BZ	17
<ul><li>Copper</li></ul>	TSL.842.CP	19

Light Reflectance Value\*











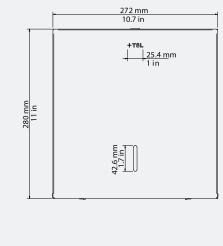
#### Included

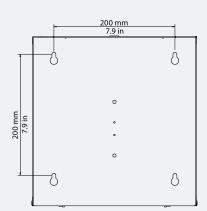
TSL.842 Lockable Toilet Roll Holder


# Toilet Roll Specification (Not included)

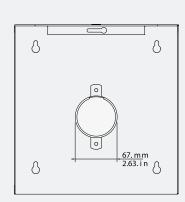
Core Ø: 76mm Outside Ø: 200mm Depth: 85mm

# <sup>+</sup> Technical drawing









#### **Technical Data**

Weight	1.9kg
Stainless steel	AISI304

#### Warranty & Spare parts

For warranty terms and conditions please visit www.thesplashlab.com

If additional spare parts are required and are not listed above, please contact us at info.uk@thesplashlab.com

#### Spare parts

# Installation Requirements

TSL842K - (Spare Key)

Substrate - Must be fixed to a hard surface. Drywall anchors included.

### **Related Documents**

Installation and maintenance manual

Warranty document

To obtain these documents please email info.uk@thesplashlab.com