

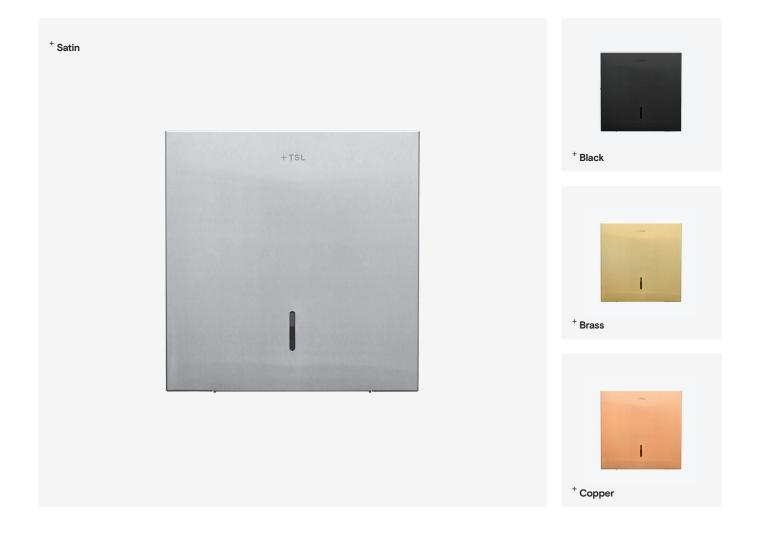
# Lockable Toilet Roll Holder

TSL.842

A wall-mounted lockable toilet roll holder made from AISI 3O4 type stainless steel in a brushed satin finish. Housing hinges open at flush lock for easy refilling.

Finish	Codes	LRV*
<ul> <li>Black</li> </ul>	TSL.842.BK	3
<ul> <li>Brass</li> </ul>	TSL.842.BR	40
<ul> <li>Satin</li> </ul>	TSL.842.CS	58
Copper	TSL.842.CP	19
Light Deflectores \/elus*		

Light Reflectance Value



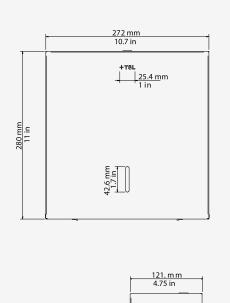
## Included

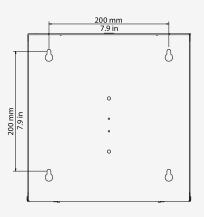
TSL.842 Lockable Toilet Roll Holder

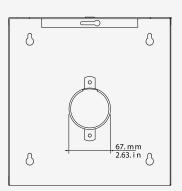
# Not included

3" Core 200mm Toilet Roll

<sup>+</sup> Technical drawing







#### **Technical Data**

Weight	1.9kg
Stainless steel	AISI304

## **Related documents**

Installation and maintenance manual

Warranty document

To obtain these documents please email info.uk@thesplashlab.com

#### Installation requirments

Substrate – Must be fixed to a hard surface. Drywall anchors included

#### Spare parts

TSL842K - (Spare Key)

# Warranty

2 Years from date of purchase